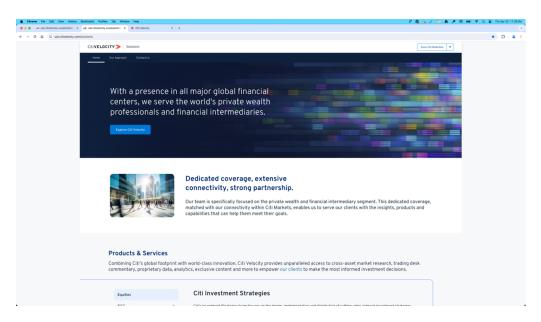
### Responsive design

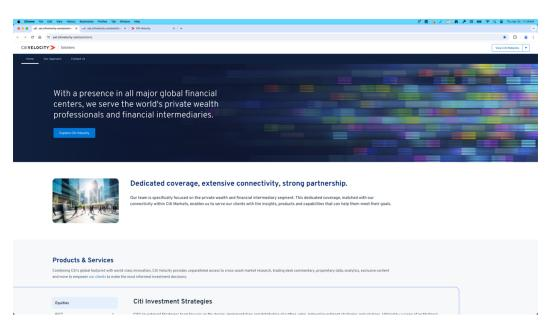
### UAT-1

To align the responsive design with Citi velocity UI pattern for the Application header, submenu, and the footer please use fluid layout to span 100vw of user's browser similar to that of CitiVelocity.



### **UAT-1** Revised

- Remove inline max-width: 1920px
  - o <div class="Grid"><div style="max-width:1920px;margin:auto">
- Remove max-width:1920px from
  - .header-container\_\_\_O5w63 .header-top-container\_\_\_hhovd
  - Remove max-width: 1920px from .desktop-menu-container\_\_\_rCn0d



### UAT vs Figma discrepancies:

### Homepage

### Component - Home Services Card & Services Card

### UAT



# Dedicated coverage, extensive connectivity, strong partnership.

Our team is specifically focused on the private wealth and financial intermediary segment. This dedicated coverage matched with our connectivity within Citi Markets, enables us to serve our clients with the insights, products and capabilities that can help them meet their goals.



### UAT-Revised as per Figma designs

- Remove the <br/>
  tag in the heading
- Change margin-top from 32px to 24px
- Change font-size from 24px to 20px
- Change line-height from 30px to 26px



#### Dedicated coverage, extensive connectivity, strong partnership.

Our team is specifically focused on the private wealth and financial intermediary segment. This dedicated coverage, matched with our connectivity within Citi Markets, enables us to serve our clients with the insights, products and capabilities that can help them meet their connectivity within Citi Markets, enables us to serve our clients with the insights, products and capabilities that can help them meet their connectivity within Citi Markets, enables us to serve our clients with the insights, products and capabilities that can help them meet their connectivity within Citi Markets, enables us to serve our clients with the insights, products and capabilities that can help them meet their connectivity within Citi Markets, enables us to serve our clients with the insights, products and capabilities that can help them meet their connectivity within Citi Markets, enables us to serve our clients with the insights, products and capabilities that can help them meet their connectivity within Citi Markets, enables us to serve our clients with the insights, products and capabilities that can help them meet their connectivity within Citi Markets, enables us to serve our clients with the insights, products and capabilities that can help them meet their connectivity within Citi Markets, enables us the connectivity within Citi Markets within the connectivity within the connec



## Component - Product & Services

## UAT



### UAT – Revised as per Figma designs

- Change margin-bottom from 16px to 24px.
- Change color to use var(--text-color-0)
- Change font-size to 20px. (H6)
- Change line-height to 26px.



# **Equities**

.GpaBusinessSolutions-Sfi\_\_\_G8RrC .solution-container\_\_\_jgUoN .content-container\_\_\_Fg8Zm .selector\_\_\_6XH0F .lmn-menu-item.selected i.lmnicon-right

UAT

Color is set to #FFFFFF

UAT – Revised as per Figma designs Change color to # #10161D (--text-color-0)

#### **UAT**



### UAT - Revised as per Figma designs.



Set font-size: 16pxSet line-height: 24px;

- Set color:#10161D (text-color-0)

## Our team, your partners

## Component - Team card

### UAT




# UAT – Revised as per Figma designs.



- Change background color from #c8d5e1 to var(--bg-color-1)

### Component - Team Modal Card






- Set the font-size to 18px
- Set line-height to 28px
- Set font-weight to light
- Set font-style to italic








- Add 14px space between paragraphs
- Set color to var (--text-color-0)
- Can be accomplished using margin top or setting the div container of the paragraphs to flex
  - Set parent div tag display to flex
  - Set flex-flow to row wrap
  - Set gap to 14px
  - Set .people-template\_\_\_nU-oM padding left right and top to 40px and bottom 80px
    - Padding: 40px 40px 80px

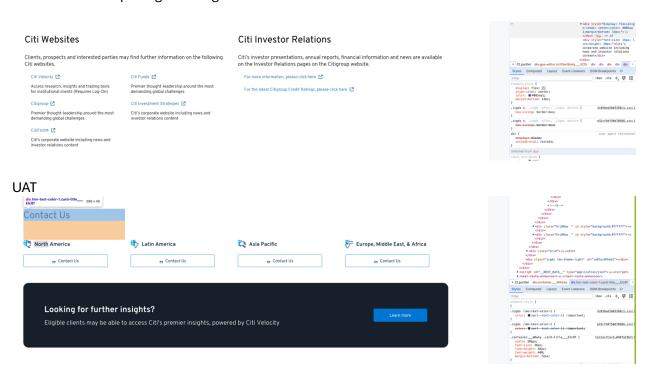
### UAT - Revised as per Figma designs.



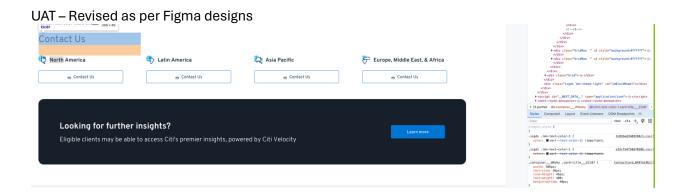


- Set margin-bottom from 24px to 14px.

# UAT – Revised as per Figma designs.



- Set margin-bottom from 72px to 40px



# UAT – align icon with label



- Remove height it will fix vertical alignment

# UAT – Revised as per Figma designs

